

**BULLETIN HEBDOMADAIRE DES RESULTATS DE LA RECOLTE SUCRIERE 2022**

Semaine au 15 octobre 2022 (Progression de la récolte *: 72.1 %)

Bulletin no. 17

Page 1 / 2

	Champs (Propriétés)											
	Surface récoltée (Hectares)		Production de canne (Tonnes)		Production de sucre (Tonnes)		Taux d'extraction (%)		Tonnes Cannes/Ha (TCH)		Tonnes Sucre/Ha (TSH)	
	Semaine	A ce jour	Semaine	A ce jour	Semaine	A ce jour	Semaine	A ce jour	Semaine	A ce jour	Semaine	A ce jour
Terra	201.6	3,068.5	12,227	200,870	1,426	21,174	11.66	10.54	60.7	65.5	7.1	6.9
Alteo - Mon Loisir	51.2	892.4	4,386	70,667	525	7,485	11.98	10.59	85.6	79.2	10.2	8.4
Dom. de Labourdonnais Ltée	24.8	220.8	1,950	18,168	241	1,969	12.37	10.84	78.7	82.3	9.7	8.9
St Antoine	2.0	205.2	113	15,837	15	1,799	12.90	11.36	56.7	77.2	7.3	8.8
NORD	279.6	4,386.9	18,677	305,542	2,207	32,428	11.82	10.61	66.8	69.6	7.9	7.4
Agria	21.9	182.2	673	6,871	74	661	10.93	9.63	30.7	37.7	3.4	3.6
Bel Air Agricultural	-	182.2	-	13,542	-	1,360	-	10.04	-	74.3	-	7.5
Britannia	55.2	454.0	3,873	38,204	410	3,801	10.59	9.95	70.1	84.2	7.4	8.4
Mon Trésor	37.8	1,069.5	2,524	75,357	303	8,133	12.02	10.79	66.9	70.5	8.0	7.6
Beau Vallon	84.4	1,094.7	4,122	72,475	443	7,607	10.74	10.50	48.8	66.2	5.2	6.9
Rose Belle	30.6	468.7	1,126	18,057	117	1,688	10.36	9.35	36.8	38.5	3.8	3.6
St Félix	0.9	8.8	43	388	5	37	11.77	9.67	49.2	44.3	5.8	4.3
ENL Agri - L'Escalier	83.7	1,494.9	4,288	82,349	490	8,774	11.42	10.65	51.3	55.1	5.9	5.9
Union	33.0	484.2	3,007	39,870	343	4,114	11.42	10.32	91.0	82.3	10.4	8.5
Senneville Agricultural	43.2	268.2	3,654	20,103	383	2,009	10.49	9.99	84.6	75.0	8.9	7.5
St Aubin	20.3	182.4	1,096	6,110	119	605	10.84	9.90	54.0	33.5	5.9	3.3
SUD	411.0	5,889.8	24,407	373,326	2,687	38,789	11.01	10.39	59.4	63.4	6.5	6.6
Alteo - Beau Champ	88.3	2,504.4	4,840	172,964	531	16,742	10.97	9.68	54.8	69.1	6.0	6.7
Constance	70.4	1,151.1	4,224	68,445	532	6,819	12.59	9.96	60.0	59.5	7.6	5.9
Alteo - Union Flacq	143.0	1,911.7	6,076	118,941	516	11,365	8.49	9.56	42.5	62.2	3.6	5.9
EST	301.6	5,567.3	15,140	360,351	1,578	34,925	10.42	9.69	50.2	64.7	5.2	6.3
Médirine	160.0	2,357.0	10,506	165,079	1,246	17,871	11.86	10.83	65.7	70.0	7.8	7.6
OUEST	160.0	2,357.0	10,506	165,079	1,246	17,871	11.86	10.83	65.7	70.0	7.8	7.6
ENL Agri - St Pierre	83.5	1,179.3	3,038	50,035	304	4,530	10.00	9.05	36.4	42.4	3.6	3.8
CENTRE	83.5	1,179.3	3,038	50,035	304	4,530	10.00	9.05	36.4	42.4	3.6	3.8
ILE	1,235.8	19,380.3	71,768	1,254,332	8,022	128,542	11.18	10.25	58.1	64.7	6.5	6.6

	Usine											
	Heures de panne (excl. scheduled stoppage)		Jours de rouaison		Richesse moyenne		Taux d'extraction		Cannes broyées		Sucre produit	
	(No.)	(No.)	(No.)	(No.)	(%)	(%)	(%)	(%)	(Tonnes)	(Tonnes)	(Tonnes)	(Tonnes)
	Semaine	A ce jour	Semaine	A ce jour	Semaine	A ce jour	Semaine	A ce jour	Semaine	A ce jour	Semaine	A ce jour
Terra	22	288	6	94	13.39	12.03	11.81	10.47	31,310	496,604	3,698	51,996
Omicane	29	321	6	83	12.49	11.92	10.91	10.31	37,789	570,076	4,125	58,757
Alteo Ltd - Union Flacq	32	414	6	99	12.88	11.08	11.46	9.49	30,561	614,230	3,501	58,316
ILE					Note 1	Note 1	11.36	10.06	99,659	1,680,910	11,323	169,069

* Proportion de la superficie totale à récolter (propriétés)

Note 1: Pas disponible

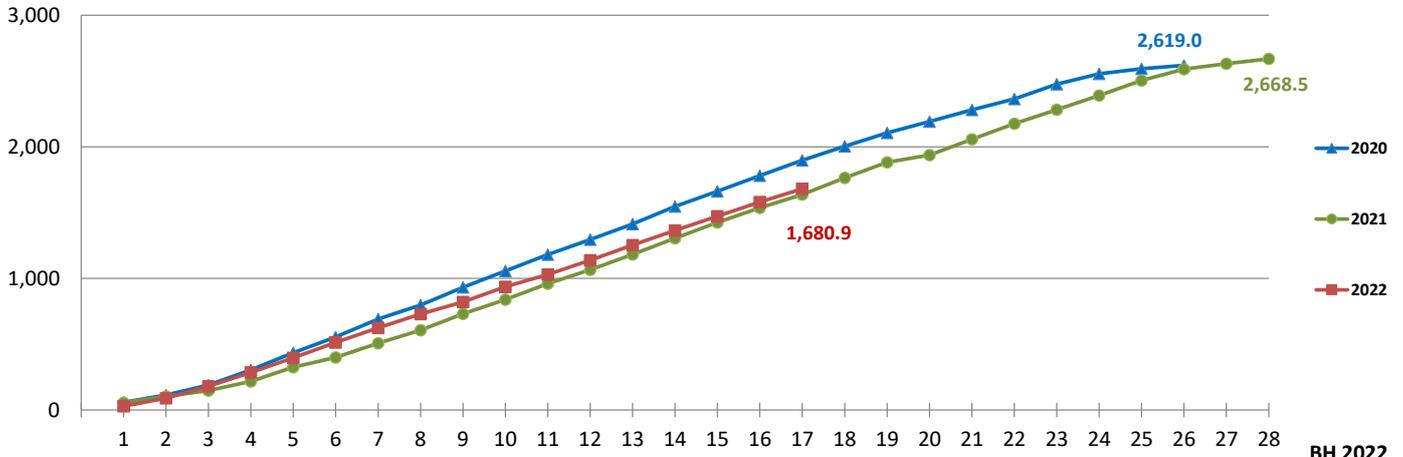


BULLETIN HEBDOMADAIRE DES RESULTATS DE LA RECOLTE SUCRIERE 2022

Semaine au 15 octobre 2022

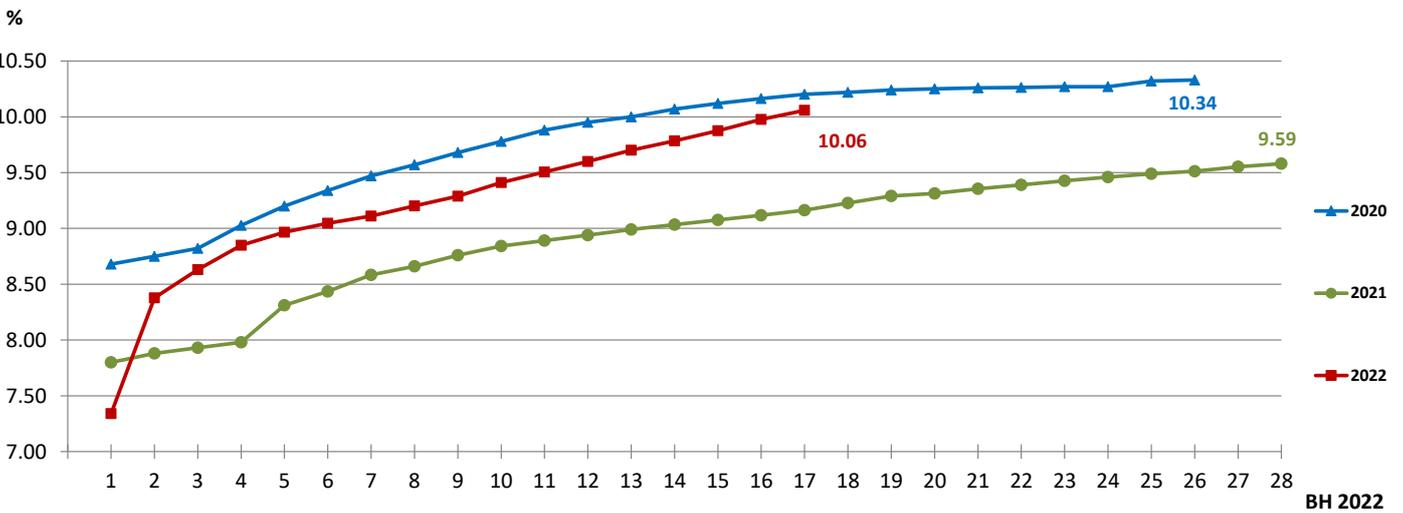
Cannes broyées

000 Tonnes



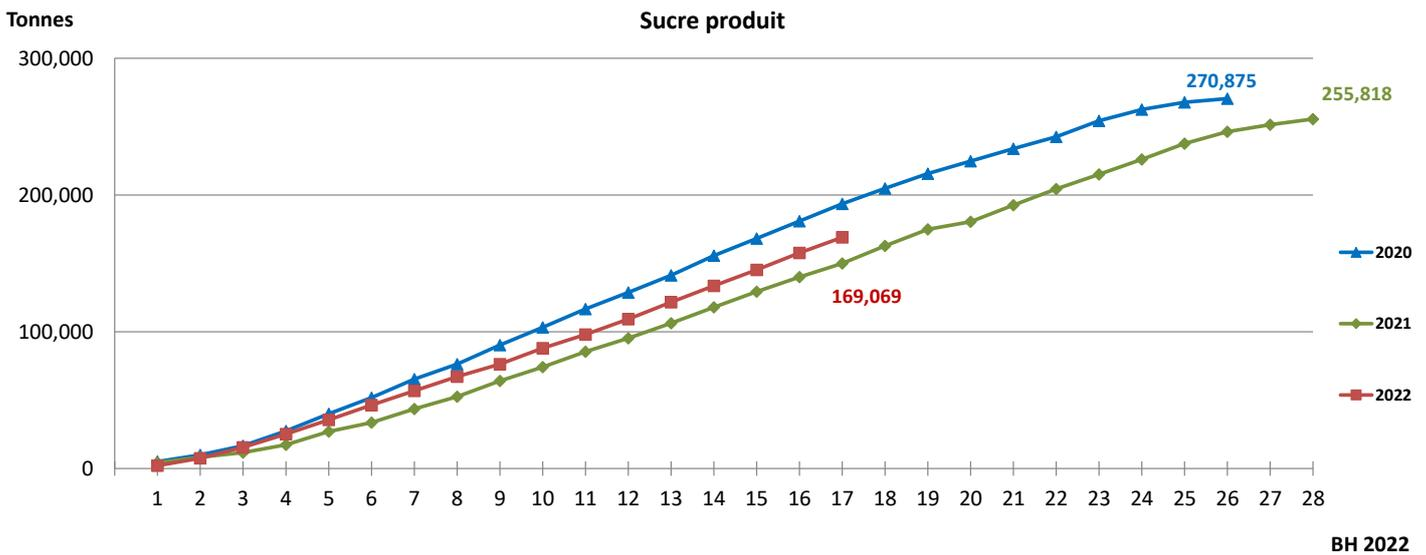
BH 2022

Taux d'extraction



BH 2022

Sucre produit



BH 2022